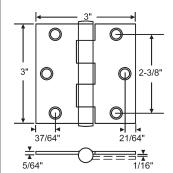


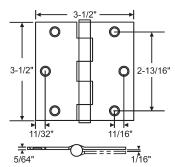




# Steel Plain Bearing Butt Hinges with Removable Pin (Non-Rising).

These hinges are packed and sold by the pairs. All hinges supplied with flat head phillips screws.





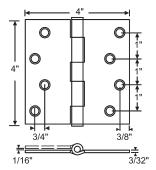
| Part Number | Finish      | Thickness |
|-------------|-------------|-----------|
| 56-260SBRS  | Satin Brass | 2.0 mm    |

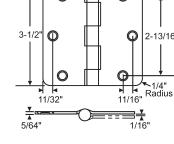
Square Corner. 3" x 3"

| Part Number | Finish       | Thickness |
|-------------|--------------|-----------|
| 56-263SBRS  | Satin Brass  | 2.2 mm    |
| 56-263SNK   | Satin Nickel | 2.2 mm    |

Square Corner. 3-1/2" x 3-1/2"

2-13/16'

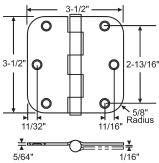


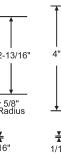


| Part Number | Finish       | Thickness |
|-------------|--------------|-----------|
| 56-264SBRS  | Satin Brass  | 2.5 mm    |
| 56-264SNK   | Satin Nickel | 2.5 mm    |

Square Corner. 4" x 4"

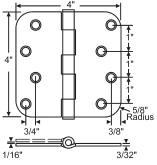
| Part Number                  | Finish      | Thickness |
|------------------------------|-------------|-----------|
| 56-261SBRS                   | Satin Brass | 2.2 mm    |
| 1/4" Radius. 3-1/2" x 3-1/2" |             |           |





| Part Number | Finish       | Thickness |
|-------------|--------------|-----------|
| 56-262SBRS  | Satin Brass  | 2.2 mm    |
| 56-262SNK   | Satin Nickel | 2.2 mm    |
| 56-262SCH   | Satin Chrome | 2.2 mm    |

5/8" Radius. 3-1/2" x 3-1/2"

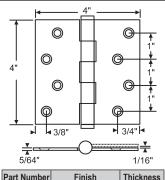


| Part Number | Finish       | Thickness |
|-------------|--------------|-----------|
| 56-179SBRS  | Satin Brass  | 2.5 mm    |
| 56-179SNK   | Satin Nickel | 2.5 mm    |
| 56-179SCH   | Satin Chrome | 2.5 mm    |

5/8" Radius. 4" x 4"

### Steel Plain Bearing Butt Hinges with Non-Removable Pin (Riveted)

This hinge is packed and sold by the pairs. All hinges are supplied with flat head phillips wood screws

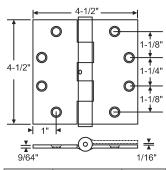


| Part Number | Finish      |     | Thickness |
|-------------|-------------|-----|-----------|
| 56-441      | Zinc Plated | US2 | 2.2 mm    |
|             |             |     |           |

Square Corner. 4" x 4"

### Steel Plain Bearing Butt Hinges with Non-Removable Pin

These hinges are packed and sold in sets of three. All hinges are supplied with flat head phillips wood screws.

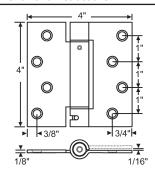


| art Number | Finish          | Thickness                                      |
|------------|-----------------|--|
|            |                 | 3.4 mm   |
| 6-402USP   | Gray Prime Coat | 3.4 mm   |
|            | 6-402SCH        | 6-402SCH Satin Chrome 6-402USP Gray Prime Coat |

Square Corner. 4-1/2" x 4-1/2"

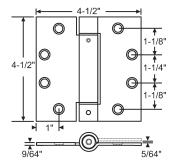
#### Steel Spring Hinges Single Action, UL Listed

These spring hinges are packed and **sold individually**. All spring hinges supplied with flat head phillips wood and machine screws, hex wrench and instructions



| Part Number | Finish       | Thickness |
|-------------|--------------|-----------|
| 56-403SNK   | Satin Nickel | 3.3 mm    |

Square Corner. 4" x 4"



| Part Number | Finish          | Thickness |
|-------------|-----------------|-----------|
| 56-316SBRS  | Satin Brass     | 3.4 mm    |
| 56-316SCH   | Satin Chrome    | 3.4 mm    |
| 56-316USP   | Gray Prime Coat | 3.4 mm    |

Square Corner. 4-1/2" x 4-1/2"

1-1/8"

1-1/8"

₩ ₩

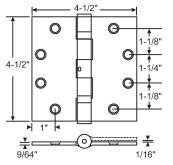
1/16"

## Steel 2 Ball Bearing Butt Hinges

These ball bearing hinges are packed and sold in sets of three. All hinges are supplied with flat head phillips wood and machine screws.

4-1/2'

9/64"



| Part Number | Finish       | Thickness |
|-------------|--------------|-----------|
| 56-321SCH   | Satin Chrome | 3.4 mm    |



Removable Pin (Non-Rising)

Square Corner. 4-1/2" x 4-1/2" Non-Removable Pin